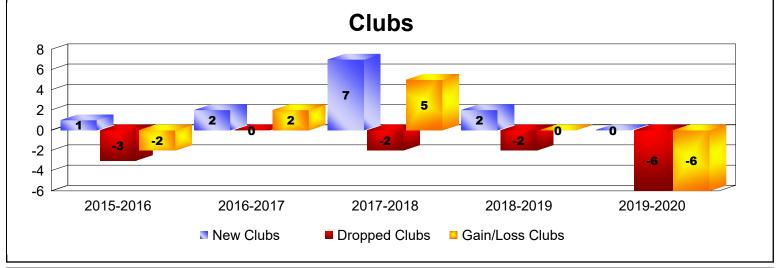
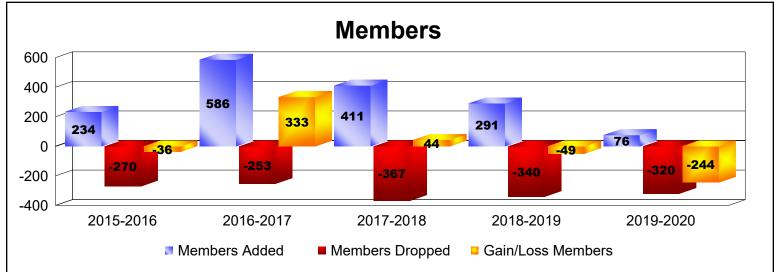
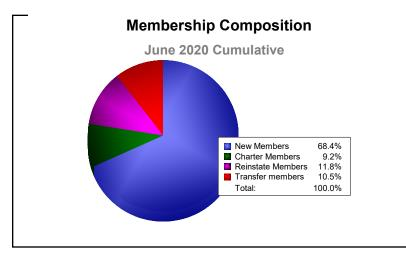
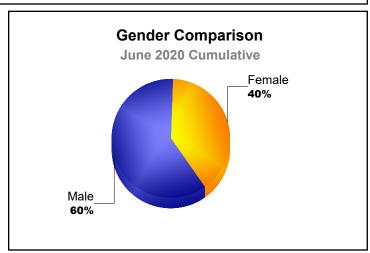
District 413 As of June 2020 Cumulative

Year	New Clubs	Dropped Clubs	Gain/ Loss Clubs	New Members	Charter Members	Reinstate Members	Transfer Members	Total Member Added	Total Members Dropped	Gain/ Loss Members
2015-2016	1	-3	-2	164	51	15	4	234	-270	-36
2016-2017	2	0	2	490	75	20	1	586	-253	333
2017-2018	7	-2	5	229	156	23	3	411	-367	44
2018-2019	2	-2	0	193	50	42	6	291	-340	-49
2019-2020	0	-6	-6	52	7	9	8	76	-320	-244
Average	2	-3	0	226	68	22	4	320	-310	10









MBR0065 Page 1 of 1 7/7/2020 3:43:18AM